

Agenda

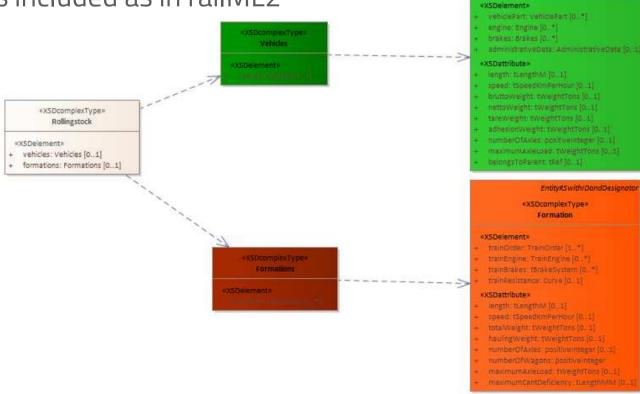
- 1. Development of Rollingstock Schema v3.2
- 2. Main Features
 - 2.1 Formation
 - 2.2 Vehicle
 - 2.3 Vehicle Parts / Facilities
 - 2.4 Curves
- 3. Next steps/tasks





1. Development of Rollingstock Schema v3.2

- Build from scratch in railML3 using proven principles from railML2
- Common data structures for TT (request) and RS (provision)
- Development is driven from Timetable needs
- Development according use cases like ITMS only
- → currently not all features included as in railML2
- main parts: formation vehicles





EntityRS with Dand Designa

*XSDcomplexType *
Vehicle

1. Development of Rollingstock Schema v3.2

Clear separation between Rollingstock and Timetable

- Rollingstock schema (provision)
 - physical view on any characteristic provided by rail vehicles
- Timetable schema (request)
 - operational view on characteristics of rail vehicles used by a specific train

Examples

rallML.org

train speed ←→ timetable speed

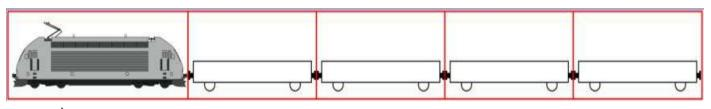
freight facility ←→ hazardous goods

running orientation



2.1 Main Features - Formation

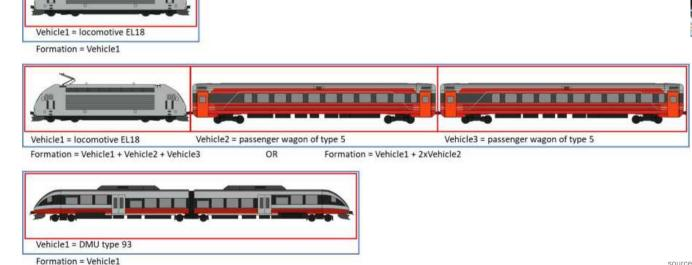
- Formation as a set of various vehicles (train)
 - physically coupled, running together
 - subject to be split or extended in operation
- overall characteristics valid for the entire formation, e.g.
 - permissible train speed
 - traction mode
 - brake characteristics
 - train weight
 - number of axles
- specific characteristics of the formation, e.g.
 - order of vehicles
 - running resistance of entire train





2.2 Main Features - Vehicle

- Vehicle as atomic operational unit, i.e.
 - vehicle with single car body
 - multiple unit as one vehicle with several vehicle parts
 - multiple vehicles never split in operation but for maintenance only (block train)





source: https://commons.wikimedia.org/wiki/File:10.02.91 Niederweningen SBB 450.022 (5943830670).jpg



2.2 Main Features - Vehicle

- physical characteristics of a vehicle
 - engine data
 - brake characteristics
 - geometrical data
 - speed, weight
- vehicle parts
 - facilities for passenger or freight

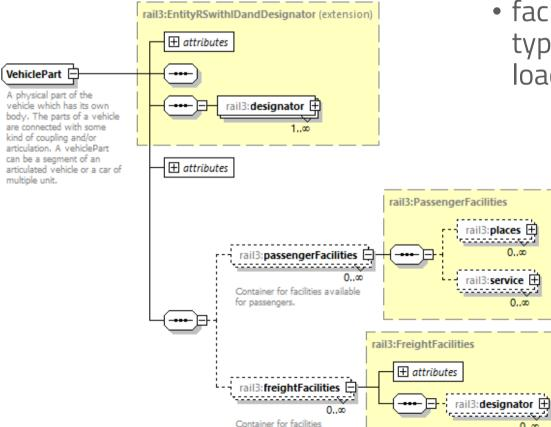
- Class vs. Individual vehicle
 - belongsToParent
- administrative data of a vehicle
 - owner
 - keeper
 - operator
 - manufacturer





2.3 Main Features – Vehicle Parts / Facilities

- individual parts of a vehicle
- single car body in multiple unit
- single car in block train

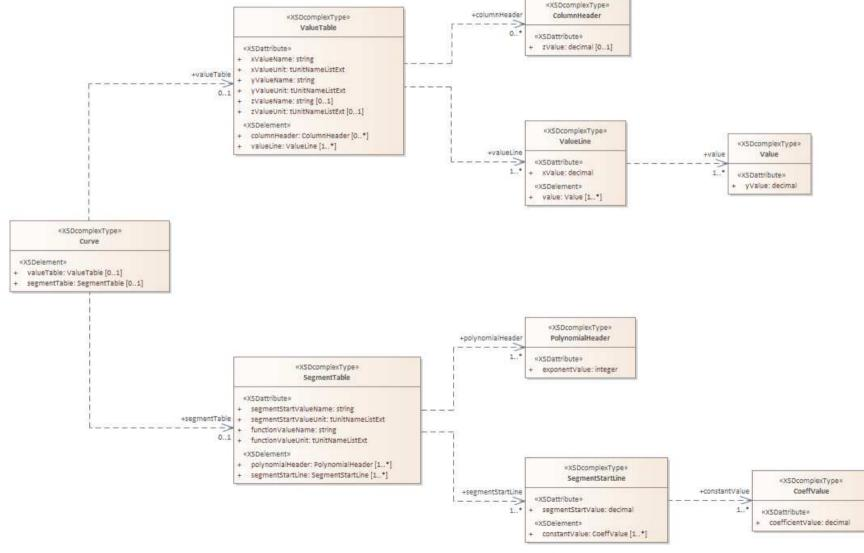


available for freight

- attribution of facilities per part
- facilities for passengers places (seats) / services
- facilities for freight type of freight loading / discharging

2.4 Main Features – Curves (valueTable/segmentTable)

SegmentTable / ValueTable





2.4 Main Features – Curves (valueTable/segmentTable)

SegmentTable

Speed	а	b	С
0 ≤ v < 78	0.15	-373.8	300000
78 ≤ v < 100	30.19	-8095.9	720098
100 ≤ v < 120	16.1	-5312	582600
120 ≤ v < 160	7.9	-3319	461478
160 ≤ v < 200	3.69	-1991.2	356985
200 ≤ v < 220	2.31	-1450.9	304170

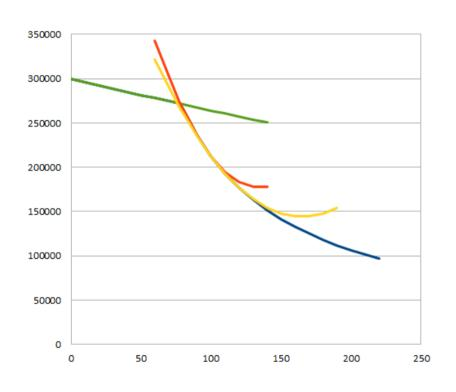
<u>ValueTable</u>

effort	
300000	
296277	
292584	
288921	
285288	
281685	
278112	
274569	
265642	
236006	
212400	
193090	
176958	
163518	
151658	
141378	
132857	
125122	
118125	
111866	
106390	
101352	
96776	

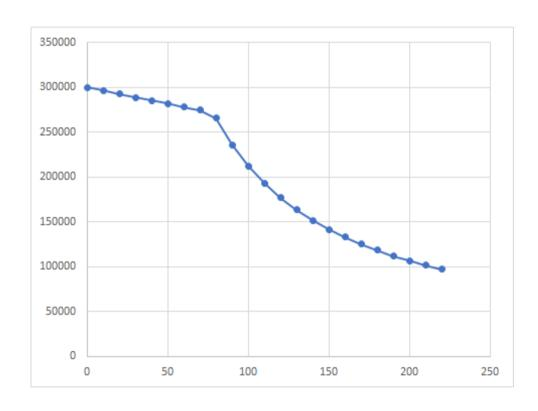


2.4 Main Features – Curves (valueTable/segmentTable)

<u>SegmentTable</u>



ValueTable

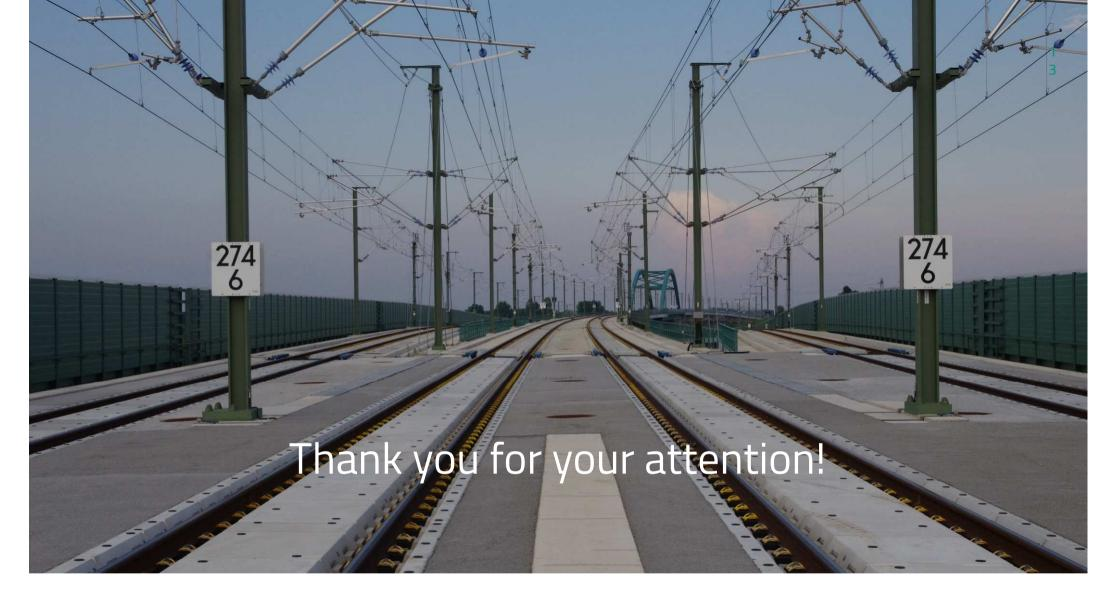




3. Next steps/tasks

- Collection of feedback and best practise
- Enhancement of documentation in wiki
- Potential examples
- Discussions on forum









Jörg von Lingen Rollingstock coordinator



